



## COMPOSITE DOOR BROCHURE



Create your dream door



Hallmark Doors & Panels Ltd
Valletta House, Valletta Street, Hull, HU9 5NP
01482 781 111 | enquiries@hallmarkpanels.com
www.hallmarkpanels.com

Beggroke to you

# Why choose Hallmark!

With over 30 years of British heritage and expertise, Hallmark Panels Ltd is an industry leading manufacturer and supplier of composite doors. You can be sure that when choosing Hallmark, you're acquiring an exquisite and quality product.

With quality comes peace of mind. As a BSI 9001 Registered Company, we guarantee our products with both material and manufacturing warranties.

We are constantly evolving to ensure we meet the latest industry security, safety, and environmental standards so that we can offer you the widest selection of quality doors & panels.

- O Authentic woodgrain based on American Ash
- ⊘ In-house colour bonding
- ⊘ In-house glass toughening plant
- ∅ Enhanced security options
- Nationwide delivery via our fleet
- Thermally efficient doors
- Design your own door online
- Competitive pricing
- Pay online















## Design your own door

Design your dream composite front or back door and make it bespoke to you with a wide range of design, colour, glazing, handle, letterplate & security options.

## Already have an installer?

If you have been given this brochure by and installation company then please document the company name in the notes section of the designer.

### Need an installer?

If you are yet to find an installer then we can find you one local to your region.

www.hallmarkpanels.com











© Hallmark PanelsLimited 2021 - Due to the limitations in photographiænd printing processesactualdoor and glass colours may vary from those illustrated in this brochure and should be used for guidance purposes only. Letterplate positioning is illustrated for guidance only. The actual fitted position is subject to door design, width and height restrictions and constraints. Hallmark Panels reserves the right to change product specification without prior notice.



## DELUXE EDITION



## WHY UPGRADE YOUR DOOR?

STAND OUT FROM THE CROWD AND UPGRADE YOUR DOOR. ENHANCED SECURITY. STUNNING DESIGN OPTIONS. A SOLID INVESTMENT.

**HYBRID** REINFORCEMENT

Anti-Bowing Technology & aluminium edge carrier as standard)

**ULTION** ₩

w/ £2000 Guarantee\*

**ULTION** ₩

Bluetooth locks, share keys, unlock remotely & automatically lock behind you



Sweet Hardware w/20 Year Anti-Corrosion Guarantee\* Escutcheons & Numerals)



Inline & Offset.

COLOUR RANGE Upgrade

**DELUXE MATTE** 4 Deluxe Matte Colour Options

Premium Pro colour range 18 Premium Pro Colour Options Upgrade



Sandblasted Ice Edge Glass Designs



Secured By Design PAS24:2016 this accreditation



Laminated Glass For Intrusion

#### DESIGN ONLINE TODAY!





PLUS Double Lockdown Mode.™

When an attack is detected 2 hidden locks are engaged in the Ultion core.

PLUS Every body approves



Locksmiths Sold Secure Diamond



**British Standards** TS007:2014 3 star



Police Preferred Specification

\*Ultion & Sweet & optional upgrades Sweet & Ultion guarantees are held with these companies and not Hallmark, guarantee must be activated and are non transferable.



ACTIVATE NOR PREE www.uthon.co.uk

Complete year

lithon security with

KEY CONTROL

Sweet

Looks great. For good.

20 Year Anti-Corrosion Guarantee.

Ultion and Sweet are #BRISANTSECURE

## Composite Door Styles

175 1000s Colour Options Slab Options Door Designs TRADITIONAL COUNTRY **FLUSH** COTTAGE **URBAN** Pigeon Blue Chartwell Green

## **NEW**

Sandblasted, ICE EDGE & pinstripe





## stand out from the crowd

**Paint Mixed** In-House

Colour Bonded In-House

2000+ **Colour Options**  Uniformed Coverage

Explore our extensive range of bespoke colour options and make your home stand out from the crowd.

#### **Standard Colour Range**

















White

Black

Red

Green

Blue

Chartwell Green

Duck Egg Blue

Standard Anthracite Grey **RAL 7016** 

Cream

## **Premium**

## Pro colour range



Purple Violet















**RAL4007** 

Vermillion **RAL2002** 

Pastel Yellow **RAL1034** 

Red Violet RAL4002

Pastel Violet RAL4009

Steel Blue RAL5011

Peacock Blue RAL5020

Pigeon Blue RAL5014

Almond RAL070 85 05



















RAL5024

RAL6034

Pastel Blue Pastel Turquoise Opal Green Reed Green RAL6026

RAL6013

Telegrau 4 RAL7047

Mouse Grey RAL7005

Slate Grey RAL7015

Beck Brown

Silk Grey RAL 7044

\*all colours incur surcharge excluding white - imagery for demonstration purposes only

#### DELUXE MATTE EDITION **COLOUR RANGE**

MAKE YOUR DOOR TRULY BESPOKE TO YOU WITH THE ALL-NEW DELUXE MATTE EDITION COLOUR RANGE.

- ✓ REDUCED GLOSS
- ✓ ENHANCED APPEARANCE
- ✓ REDUCED SUNLIGHT REFLECTIONS







DELUXE MATTE ANTHRACITE **GREY** 







DELUXE MATTE SLATE **GREY** 

**DELUXE MATTE** MOUSE **GREY** 

## More reasons to choose a

## Hallmark door

Hallmark doors are made from the the UK's market leading GRP composite door slab. Our doors look great and can save you money on your heating bills compared to other doors in the market.




#### **Unparalleled Security**

Thanks to its rigid polymer subframe, high density CFC-free polyurethane foam core, high impact resistant GRP skin and high quality multi-point locks. The door leaf and glazing system are major components when part of a door set and have a proven ability to achieve PAS24:2016, industry's enhanced security standard, a prerequisite in attaining certification to Secured by Design a police initiative to protect against unlawful intrusion.



#### **Exceptional Durability**

High impact resistant glass reinforced polyester (GRP) skin.





#### **Stunning Aesthetics**

The woodgrain finish was developed from oak tree grain, creating a beautifully authentic appearance. Unlike lesser doors, you'll find the same woodgrain effect and moulding design on the slim glazing cassette too, giving a seamless, elegant finish and impressive kerb appeal.



## Superb Sound Insulation

Weighted noise reduction of 31 decibels. It means you can be sure your new door will keep outside noise to a minimum, helping to make your home the haven you want it to be.



#### Thermal Efficiency

Tests prove a Hallmark GRP Composite Door is -

**19%** More thermally efficient than a 48mm solid timber core composite door.

17% More thermally efficient than a 44mm traditional timber panelled door.



## Low Maintenance

Everything about a Hallmark GRP composite door is designed to be easy to maintain, including our insulated glass units. Simply clean with warm, soapy water.



## Excellent Weatherproofing

Water resistant polymer composite rails that protect its core. Your door will keep the weather at bay and stay looking good for longer.

48mm Solid Timber Core Composite Door 44mm Timber
Panelled Door

Hallmark 44mm Elite Composite Door







# Traditional Composite Doors



# THE TUSCAN

- B Indicates Backing Glass Options Available
- Double Glazed Design
- Triple Glazed Design
- Shown as sandblasted design

#### Tuscan 3 Abstract



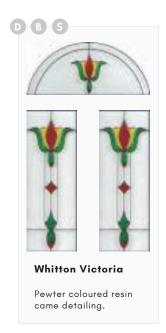
Tuscan 1 Sandblasted Pinstripe






Black Tuscan 1 with Sweet polished chrome handles & Sweet Square letterplate. Sanblasted Pinstripe.

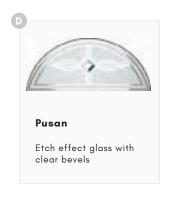
Black Tuscan 3 door with triple glazed Abstract glass, chrome Heritage pull lock, matching door knob, letterplate and silver mill drip bar.

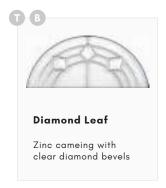


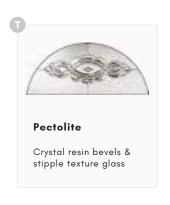


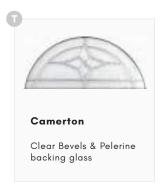





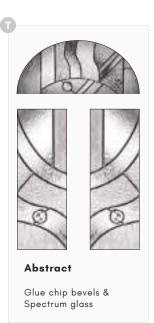












## THE **ESPRIT**

- B Indicates Backing Glass Options Available
- Double Glazed Design
- Triple Glazed Design
- Shown as sandblasted design



#### Winestead



Blue Esprit 2 door with Winestead glass, chrome Heritage pull lock, matching letterplate and silver mill drip bar.

Available in Red, Blue, Grey or Green

#### D B





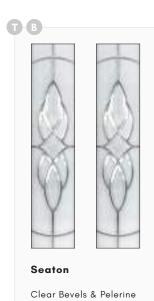


Celestine B D S



Red Esprit 2 door with Celestine glass, chrome handles, matching letterplate and red drip bar.

Green Esprit 2 with Danthorpe Cross glass, gold handles, urn knocker, letterplate and matching gold drip bar.




backing glass

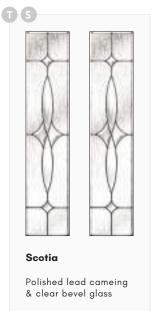


















backing glass







\*Door Glass Only Available

#### THE

## **CAMARQUE**

- Indicates Backing Glass Options Available
- Double Glazed Design
- Triple Glazed Design
- Shown as sandblasted design

#### Reflections



Matisse



Anthracite grey (RAL 7016) Camarque 2 door with Matisse glass, chrome Heritage pull lock and letterplate, stainless steel door knob and silver mill drip bar.


#### Solid

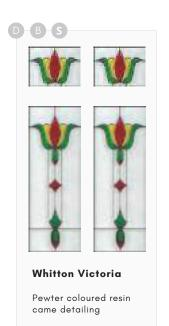


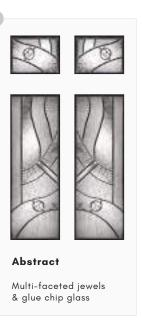
Black Camarque solid door with chrome Heritage pull lock, letterplate, door knocker and numerals, stainless steel door knob and silver mill drip bar.

Green Camarque 4 door with Reflections glass and chrome handles, letterplate, urn knocker and silver mill drip bar.





























## **MULSANNE, ESCALA** & ROCKFORD

- B Indicates Backing Glass Options Available
- Double Glazed Design
- Triple Glazed Design
- Shown as sandblasted design





Telegrau 4 RAL 7047 Mulsanne 1 door with Sweet polished chrome handles. Sandblasted ice edge clear border.

#### Cottage Escala 1



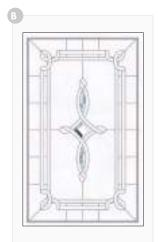
Cream cottage Escala 1 door with chrome handles & diamond cut glass.

#### Rockford 1



Slate grey RAL 7015 Rockford 1 door with Sweet black handles & sandlblasted glass.





#### Pusan

Sandblasted glass & clear bevel design



#### Kupang

Available in Black, Red, Blue & Green



#### **Climbing Rose**

Traditional pewter lead rose design



#### **Danthorpe Cross**

Polished zinc cameing & bevel design with Pelerine backing



#### Rialto

Sandblasted & Pelerine glass design



#### Veneto

Sandblasted & Pelerine glass design



#### Winestead

Available in Red, Blue, Grey & Green



#### Prairie

Polished zinc cameing & glue chip design




#### **Ebony**

Crystal bevel cluster & obscure glass design



#### Celestine

Classic, clear bevel glass tile design



#### Palopo

Available in Black, Red, Blue & Green

<sup>\*</sup> decorative glazing designs available in Mulsanne & Escala only

#### THE

## **APRILLA** & ARNAGE

- Indicates Backing Glass Options Available
- Double Glazed Design
- Triple Glazed Design
- Shown as sandblasted design

#### **Whitton Victoria**







#### **Barite**







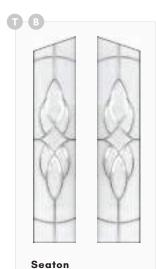


handles, letterplate.

Arnage door with Barite glass chrome

lock, letterplate and silver mill drip bar.


Red Aprilla door with Whitton Victoria glass, chrome Heritage pull



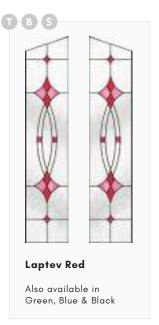
Clear Bevels & Pelerine backing glass




Also available in Red, Green & Black




came detailing






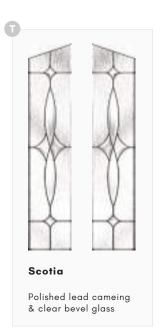
Crystal resin bevels & stipple texture glass




Lead cameing with quartz crystal bevels



Lead cameing with black film & bevel glass















Classic diamond lead design



## THE **SNIPE**

- B Indicates Backing Glass Options Available
- Double Glazed Design
- Triple Glazed Design
- Shown as sandblasted design

#### Pectolite



Rialto



Anthracite grey RAL 7016 Snipe 1 door with Rialto glass, Sweet rose gold handles and Sweet rose gold square letterplate.

Blue Snipe door with Pectolite glass, chrome handles, letterplate and silver mill drip bar.

Premium

Pro colour range



**Whitton Victoria** 

Pewter coloured resin came detailing



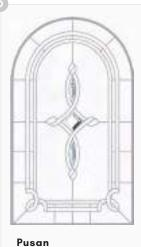
Rialto

Sandblasted & Pelerine glass design



Veneto

Sandblasted & Pelerine glass design



Sandblasted glass & clear bevel design



**Laptev Green** 

Also available in Red, Blue & Black



**Kupang Black** 

Also available in Red, Blue & Green



**Climbing Rose** 

Tradiotnal pewter lead rose design



**Ebony** 

Crystal bevel cluster & obscure glass design



**Pectolite** 

Crystal resin bevels & stipple texture glass



Celestine

Classic, clear bevel glass tile design



**Pyrope** 

Lead cameing with red film & bevel glass



Joanna

Classic, clear bevel & sandblasted glass

## THE **HEBDEN**

- B Indicates Backing Glass Options Available
- Double Glazed Design
- Triple Glazed Design
- Shown as sandblasted design

















Anthracite grey Hebden with edwardian glass & heritage pull lock

\*not available in woodgrain

\*\* available in clear, sandblasted & obscure backing






DESIGN YOUR OWN DOOR

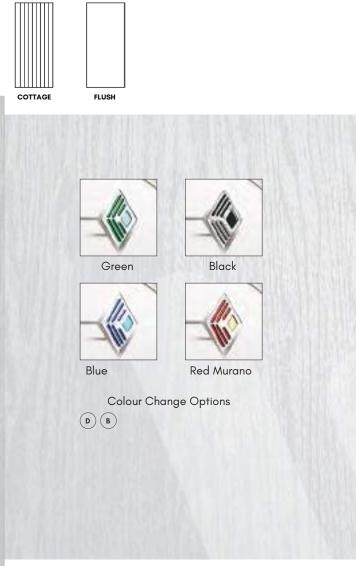


EASIER. FASTER. NOW


# Modern Composite Doors








Door featured is a RAL 5014 pigeon blue Alfetta 2 with blue Murano glass, chrome handles & letterplate.























Door featured is a Cottage Grooved Standard White Aruba 1 with Red Laptev Glass, Heritage Lock, Silver Drip Bar, 550 Inline Stainless Steel Handle and Matching Letterplate.













(B) Backing Glass Choice Available















Diamond Cut Glass Etch Effect with Polished Zinc Came.





Black

Door featured is a Standard Blue Aruba 3 with Diamond Cut Glass, Silver Drip Bar, Heritage Lock, 550 Inline Stainless Steel Handle and chrome letterplate.



Elegance Hammered Glass with 5mm Glue Chip Bevels and Polished Zinc Came.

(T)



Polar Blue



Red



Green


Polar Bonded Coloured Glass Tiles or Clear Bevelled Pieces positioned on a sleek Etched Effect Glass.

(D) (B)

















FLUSH COUNTRY





Door featured is a Granite Grey (RAL 7026) Aruba 4 with Elderton Glass, Granite Grey Drip Bar, 1100 Off-Set Stainless Steel Bar Handle and chrome Letterplate.



Scotia Brass (T)



Scotia Blue (T)



Scotia Green (T)



Scotia Red 🔻

\*all Scotia designs lead & film


















Door featured is a Squirrel Grey (RAL 7000) Belize 2 with Reflections Glass, Squirrel Grey Drip Bar, 550 Off-Set Stainless Steel Bar Handle and matching Letterplate..













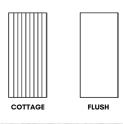




Sandblasted D B

Matrix (T)

Diamond Cut (T)







Door featured is a Telegrey 4 (RAL 7047) Belize 4 with Sandblasted Perugia Glass with Yellow/ Orange Bevels, Telegrey Drip Bar, 550 Off-Set Stainless Steel Bar Handle and matching Letterplate.



Laptev - Black, T Blue, Green & Red



Polar D B



Prairie (T)

- Double Glazed
- Triple Glazed
- (B) Backing Glass Choice Available



DELUXE MATTE COLOUR RANGE Premium [Pro] colour range







Door featured is a Cottage Grooved Ruby Red (RAL 3003) Cambridge 3 with Red Tahoe Fusion Tile Glass, Silver Drip Bar and Stainless Steel Vee Handle.



 $\mathsf{Roma} \ \ \boxed{\mathbf{D}} \ \ \boxed{\mathbf{B}}$ 




Abstract (T)



Reflections (T)

- Double Glazed
- Triple Glazed
- B Backing Glass Choice Available
















Door featured is a Cottage Grooved Chartwell Catalina 1 with Classic Diamond Glass, Silver Drip Bar and Stainless Steel Knob Handle.



Palopo D B





Black

Blue





D B




























Door featured is an Olive Yellow (RAL 1020) Chimaera 1 with Scotia Green Diamond Glass, Silver Drip Bar and Stainless Steel Bow Handle.



Bullseye D



Sandblasted Olivia (D) (B)




Palopo Green Diamond (D) (B)

Double Glazed



Triple Glazed


B Backing Glass Choice Available















Door featured is a Cottage Grooved Ochre Brown (RAL 8001) Chimaera 3 with Bullseye Glass, Silver Drip Bar and 720 Inline Stainless Steel Bar Handle.



Red Diamond



Green Diamond



Blue Diamond



Clear Diamond

Sandblasted Scotia Colour Options



























Contemporary, Multi-textured Prairie Glass with Clear and Chip Bevels and Polished Zinc Came.



Door featured is a Standard Red Debonaire 2 with Prairie Glass, Red Drip Bar and 1100 Off-Set Stainless Steel Bar Handle.



Classic Diamond T



Barite D B



Jet D B



Palopo Red D B










Palopo glass is available in a number of colour options.

Ask for details.

- **D** Double Glazed
- Triple Glazed
- **B** Backing Glass Choice Available









#### Please Note:

Depending on overall door sizes, the glazing cassette positions may alter so as to accommodate a letterplate if required.



Blue



Green



en





Door featured is a Cottage Grooved Rosewood Doretti 4 with Abstract Glass, Silver Drip Bar and Stainless Steel Bow Handle.








Modena

Double Glazed



(B) Backing Glass Choice Available





DELUXE MATTE COLOUR RANGE Premium [Pro] colour range



SANDBLASTED PINSTRIPE & SANDBLASTED ICE EDGE GLASS DESIGNS















Door available as flat or grooved (cottage) faced. Door featured is a Duck Egg Blue Firenza 3 with Grey Diamond Glass, Silver Drip Bar and 1100 Off-Set Stainless Steel Bar Handle.















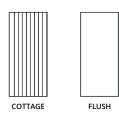

















Door featured is a Light Ivory (RAL 1015) Hansa 3 with Tahoe Glass, Silver Drip Bar and 720 Off-Set Stainless Steel Bar Handle.



Red

Tahoe Colour Change Options





Green



Blue



Sandblasted Ellie D B



 $Sandblast\underline{e}d$ Mia D B



 ${\sf Sandblasted}$ Linear D B



DELUXE MATTE COLOUR RANGE Premium Pro colour range




SANDBLASTED PINSTRIPE & SANDBLASTED ICE EDGE GLASS DESIGNS PG4



Door available as flat or grooved (cottage) faced. Door featured is a Telegrey 4 (RAL 7047) Jowett 2 with Sandblasted Linear Glass, Silver Drip Bar, Heritage Lock and 1100 Off-Set Stainless Steel Bar Handle.











URBAN





Door available as flat or grooved (cottage) faced.

Door featured is a Granite Grey (RAL 7026) Seville 2 with Sandblasted Timor Glass, Silver Drip Bar and 1100 Off-Set Stainless Steel Handle and chrome letterplate.



Abstract (T



Reflections (T



Barite D B



Jet D B







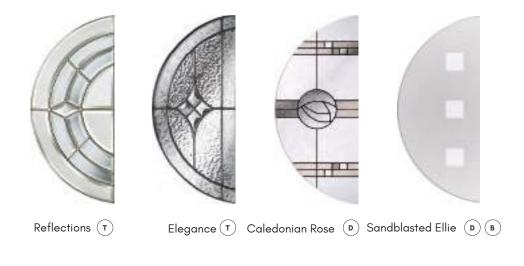


DELUXE MATTE COLOUR RANGE Premium Pro colour range

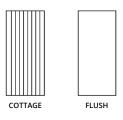





Door featured is a Standard Blue Shelby 1 with Coral Blue Glass, Silver Drip Bar and 1100 Off-Set Stainless Steel Bar Handle and chrome letterplate.



- Double Glazed
- Triple Glazed
- B Backing Glass Choice Available







Door featured is a Standard Green Sonett 3 with Green Polar Tile Glass, Silver Drip Bar, Stainless Steel Vee Handle and chrome letterplate..



Bullseye D



Sandblasted Olivia DB



Laptev Red



Laptev Black

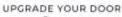


Laptev Green



Laptev Blue


DB





DELUXE MATTE COLOUR RANGE Premium Pro colour range















DB Sandblasted Ellie Glass Option

Door available as flat or grooved (cottage) faced. Door featured is a Standard Red Tortola 1 with Sandblasted Mia Glass, Red Drip Bar, Stainless Steel Vee Handle and matching letterplate.









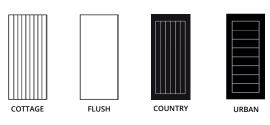




Polar Colour Glass Tile Options

D B









Door featured is a Chartwell Green Uracco 1 with Sandblasted Linear Glass, Silver Drip Bar and 1100 Off-Set Stainless Steel Bar Handle and chrome letterplate.



Sandblasted Linear D B



Sandblasted Tahoe Blue



Sandblasted Ellie D B



Sandblasted
Mia
D
B

UPGRADE YOUR DOOR



DELUXE MATTE COLOUR RANGE Premium [Pro] colour range



SANDBLASTED PINSTRIPE & SANDBLASTED ICE EDGE GLASS DESIGNS PG4

# Handles





• Sweet warranty needs to be activated online. Warranty is held with the manufacturer and not Hallmark.

# Letterplates Sweet Rounded





Polished Gold





Stainless Steel



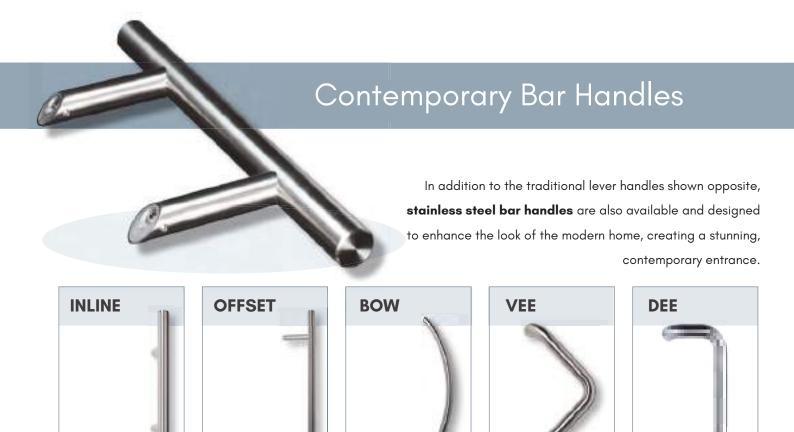


20-year corrosion and mechanical guarantee\*










Inline & Offset sizes - 550mm, 720mm, 1100mm, 1400mm, 1600mm, 1800mm

## Bluetooth Smart Handles



# **THRESHOLD** Options


As well as the standard, integral frame threshold, there are a number of low threshold options available including low 15mm and 44mm aluminium, low 56mm PVCu frame and MDS Mobility Door Cill options.



44mm Aluminium



56mm PVCu



**Mobility MX15** 



Mobility MDS 70



**Mobility MDS 25** 



Mobility MDS 80

# **STABLE DOORS**

Hallmark composite stable doors are just as at home in a modern property as they are in their traditional country cottage setting. Manufactured from the same core materials as our market leading 44mm Entrance Composite Doors, the stable doors offer the same consistently high level of quality and security that you expect from all Hallmark door products.

#### **Colour Bond Service**

In addition to the standard colours shown, for a small surcharge our stable doors are available in any specificed RAL colour of choice.












Golden Oak



Riley



Morgan



Caterham



Austin



### **WINKHAUS TRU-LOCK**



WINKHAUS TRULOCK multi-point locking systems are fitted to all Elite Composite doors as standard. Superbly engineered, the Trulock mechanism is approved by the 'Secured by Design' Police initiative. Manufactured to meet the requirements of a modern door design, the Trulock delivers enhanced performance using low friction hook thrust plates for a smooth, precise operation.

# Sweet Dual Ring Pull

Available in Chrome, Black, Gold and Satin Silver dual sided as standard.





The **WINKHAUS HERITAGE** multi-point locking system has a slam-shut operation whereby the lock hooks will automatically engage once the door is closed.

A key is then required to gain entry from the outside.

WINKHAUS HERITAGE LOCK

The key cylinder is positioned 3/4 of the way up the door - similar to traditional period doors. From the outside the lock is key operated with a ring pull plate and from the inside by a thumbturn (or key) used with an internal handle to aid door opening).

## **KEYWIND** LOCK

Used with the S-Series Bar Handles, thee keywind lock has the cylinder positioned at midrail height. The lock is operated from the outside with a keywind operation and from the inside with a keywind or thumbturn operation.

## WINKHAUS AV2

As soon as the door is closed, automatic locking takes place with 2 high tensile steel hooks engaging without the need to lift a handle.

The locked door can then be open internally by depressing a handle or operating a thumbturn cylinder. Entrance is gained by use of a key.



## WINKHAUS AV3

The autoLock AV3 locking system from Winkhaus is an automatic multi-point locking system with independently acting hooks for claw action and sealing elements for a dynamic contact pressure. Triggered by means of a magnetic release on the frame and the door is secured against undesired entry. This ensures that the door always remains securely locked and remains firmly in its frame even without additional locking. The sturdy hooks, sealing elements and latch can be retracted manually using the locking cylinder or door handle.

